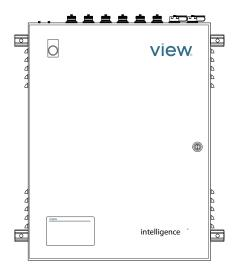


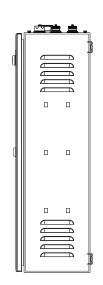
# Control Panel 2.0

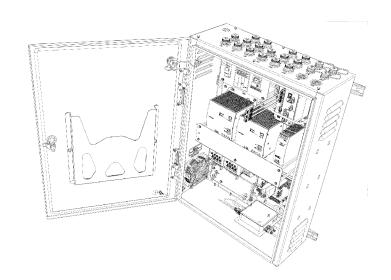
The View Control Panel (with Class 2 outputs) houses the control components and power source that are responsible for the operation of a View Dynamic Glass system. The output ports of this control panel are power limited to 24VDC and meet the 100VA requirements of a Class 2 classified circuit as defined by the NFPA-70 (National Electric Code).

#### **Features**

- Packaged solution in a single wall-mounted enclosure to simplify installation
- Power limited to allow Class 2 cabling for greater installation flexibility







#### **Ordering Information**

There are two options available in the Class 2 Control Panel portfolio. The following table shows the part numbers and the key differences between these options:

#### **Control Panel Configuration:**

Part Number	Number of trunk ports	Nunmber of power ports	Number of window controillers supported	Max input power	Heat Load	Input Current @ 120V	Input Current @ 230V
010-101604-03	2	6	128	920.3 Watts	314.0 BTU/h	7.7 Amps (AC)	4.0 Amps (AC)
010-101604-04	4	12	256	1,740.8 Watts	594.0 BTU/h	14.5 Amps (AC)	7.6 Amps (AC)

### **Optional Pull Box**

This Pull Box can be used to extend the capabilities of the Control Panel:

Part Number	Description	
010-101611	Enclosure for protecting the cable junction points between the Control Panel and the building conduit system	

### **Specifications**

Input Power	<ul> <li>100-240 VAC (single-phase), 50/60 Hz</li> <li>Dedicated circuit with a 20-amp breaker required</li> </ul>		
Output Power	• 24 VDC, 4A available on J1-J16		
Estimated BTU Output	• 492 BTU/hr		
Enclosure Material	• 0.10" aluminum		
Enclosure Finish	Painted white		
Mounting  • Surface mount only, refer to installation guide			
Operating Environmental Condition	<ul> <li>Indoor room temperature 5°C - 40°C</li> <li>Ambient relative humidity between 40% - 60%</li> <li>Altitude &lt;2000 meter</li> </ul>		
Latch	Compression Latch with slotted recess (option for tubular key)		
Agency Approvals	<ul> <li>CP 2.0 is UL certified in U.S and Canada</li> <li>Requires branch circuit protection (UL 489) for circuit feeding control panel (per NEC Article 409.21 A-1)</li> <li>Line voltage components within panel are UL listed</li> <li>Class 2 circuits utilize a listed Class 2 circuit protector</li> <li>NEMA 1 rated enclosure</li> </ul>		

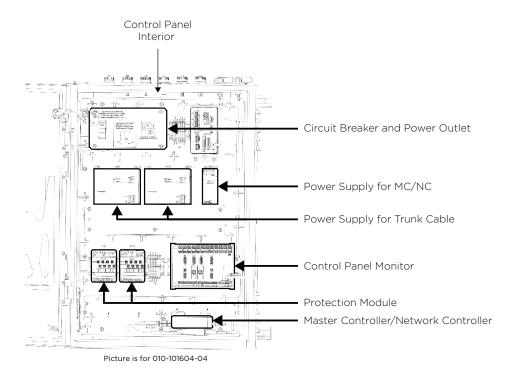
## Optional

050-101683	KEY, TUBULAR
050-101565-02	LATCH, COMPRESSION, VISE ACTION, E3 SERIES W/ TUBULAR KEY
015-101844-01 SFP-01	KIT, OPTICAL, SFP PORTS, 1000BASE-SX SHORT WAVELENGTH; RUGGED
015-101844-02 SFP-O2	KIT, OPTICAL, SFP PORTS, 1000BASE-LX/LH LONG WAVELENGTH; RUGGED
015-101844-03 SFP-RJ	KIT, OPTICAL, SFP PORTS, 1000BASE-T STANDARD

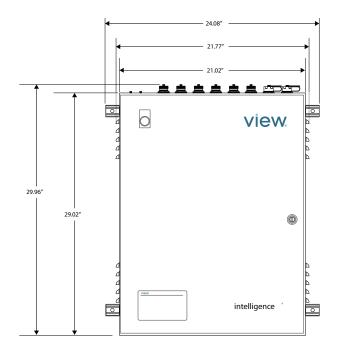


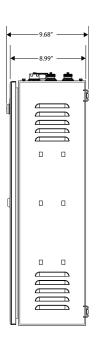
#### **Control Panel Layout**

CP 010-101604-04 supports up to 256 window controllers



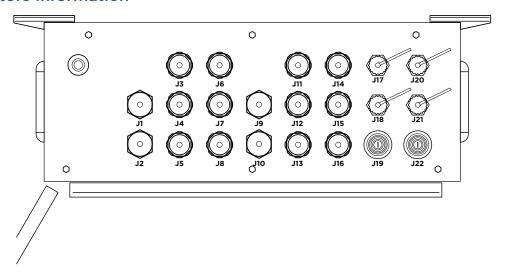
#### **Dimensions**







### **Port Connectors Information**



Port	Description	Connector Type	
J1*	View network TRUNK connector	7/8" 5-pin round connector	
J2*	View network TRUNK connector	7/8" 5-pin round connector	
J3*	View network POWER connector	7/8" 4-pin round connector	
J4*	View network POWER connector	7/8" 4-pin round connector	
J5*	View network POWER connector	7/8" 4-pin round connector	
J6*	View network POWER connector	7/8" 4-pin round connector	
J7*	View network POWER connector	7/8" 4-pin round connector	
J8*	View network POWER connector	7/8" 4-pin round connector	
J9	View network TRUNK connector	7/8" 5-pin round connector	
J10	View network TRUNK connector	7/8" 5-pin round connector	
J11	View network POWER connector	7/8" 4-pin round connector	
J12	View network POWER connector	7/8" 4-pin round connector	
J13	View network POWER connector	7/8" 4-pin round connector	
J14	View network POWER connector	7/8" 4-pin round connector	
J15	View network POWER connector	7/8" 4-pin round connector	
J16	View network POWER connector	7/8" 4-pin round connector	
J17	Customer Network	RJ45	
J18	View Private Network	RJ45	
J19	View Private Network, Optical Fiber	Knockout plug or LC optical bulkhead	
J20	View Private Network	RJ45	
J21	View Private Network	RJ45	
J22	View Private Network, Optical Fiber	Knockout plug or LC optical bulkhead	

Connectors with an \* are only populated in version -04 of the control panel and are otherwise concealed by hole plugs.

view